
FIRST QUARTER

2021 Fixed Income Supplemental



Regency[®] Centers.

First Quarter 2021 Highlights

- Reported Nareit FFO of \$0.90 per diluted share for the first quarter
- Updated 2021 Nareit FFO guidance to a range of \$3.33 \$3.43 per diluted share
- Reported that Same Property Net Operating Income ("NOI"), excluding lease termination fees, decreased 1.6% during the first quarter
- Realized percent leased of 92.5% in the same property portfolio as of March 31, 2021
- Collected 93% of first quarter pro-rata base rent, as of May 3, 2021
- Executed 1.5 million square feet of new and renewal leases during the first quarter at a blended rent spread of +0.2%
- Completed property and outparcel dispositions of \$59.3 million and non-income producing land sales of \$675,000, each at Regency's share of gross sales price
- Realized pro-rata net debt-to-operating EBITDAre of 5.9x at March 31, 2021

Subsequent Highlights

- On April 7, 2021, completed the refinancing of ten properties in an unconsolidated co-investment partnership with ten individual 10-year secured loans for total gross proceeds of \$197 million, or \$78.8 million at Regency's share, at a blended fixed interest rate of 2.90%
- On April 13, 2021, closed on the sale of one shopping center in Northern California for a gross sales price of \$53.2 million, at Regency's share
- On May 5, 2021, Regency's Board of Directors (the "Board") declared a quarterly cash dividend on the Company's common stock of \$0.595 per share

"We are encouraged by continued improvement in the retail environment and in the financial health of our tenants, evident in strengthening rent collection and leasing activity," said Lisa Palmer, President and Chief Executive Officer. "We see longer term structural tailwinds for our Company and our industry, benefitting from growth in suburban markets as well as renewed appreciation among consumers and retailers for the capabilities and conveniences of our open air neighborhood and community centers."

COVID-19 Business Update

- As of March 31, 2021, over 1,700 rent deferral agreements were executed, with total deferred rent of \$42.7 million. As of March 31, 2021, the Company had rent deferral agreements with balances still outstanding totaled \$28.3 million, of which 56% is on a cash basis.
- As of May 3, 2021, the Company collected 93% of first quarter pro-rata base rent, in addition to 1% subject to executed deferral agreements.
- The Company also continues to make progress on 2020 accounts receivable. As of May 3, 2021, the Company has collected 85%, 91%, and 93% of second, third, and fourth quarter 2020 pro-rata base rent, respectively, including collected rebilled rent subject to executed deferral agreements.
- A "Business Update" presentation is posted on our website at <u>investors.regencycenters.com</u>, and includes additional information regarding COVID-19 impacts. Also refer to page 32 of the first quarter 2021 supplemental disclosure.

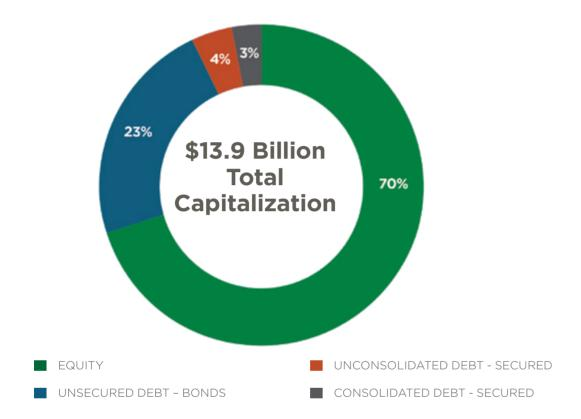
Credit Ratings & Select Ratios

Unsecured Public Debt Covenants							
	Required	3/31/21	12/31/20	9/30/20	6/30/20		
Fair Market Value Calculation Method Covenants(i)(ii)							
Total Consolidated Debt to Total Consolidated Assets	≤ 65%	28%	29%	30%	31%		
Secured Consolidated Debt to Total Consolidated Assets	≤ 40%	3%	3%	4%	4%		
Consolidated Income for Debt Service to Consolidated Debt Service	≥ 1.5x	4.3x	4.2x	4.3x	4.3x		
Unencumbered Consolidated Assets to Unsecured Consolidated Debt	>150%	366%	345%	344%	328%		

Credit Ratings						
Agency	Credit Rating	Outlook	Last Report Date			
S&P	BBB+	Stable	4/26/21			
Moody's	Baa1	Stable	3/18/21			

Capital Structure & Liquidity Profile

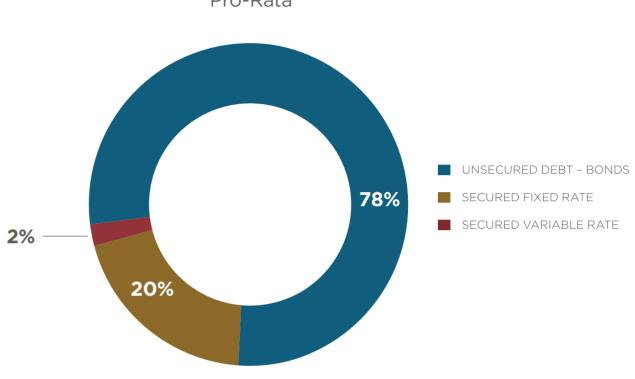




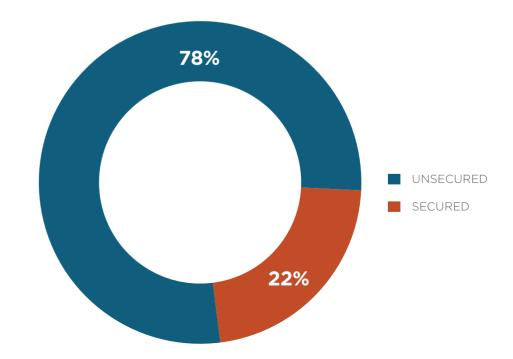
Liquidity Profile (\$ millions)

	03/31/21
Unsecured Credit Facility - Committed	1,250
Balance Outstanding	-
Undrawn Portion of Credit Facility	1,250
Cash, Cash Equivalents & Marketable Securities	139
Total Liquidity	1,389

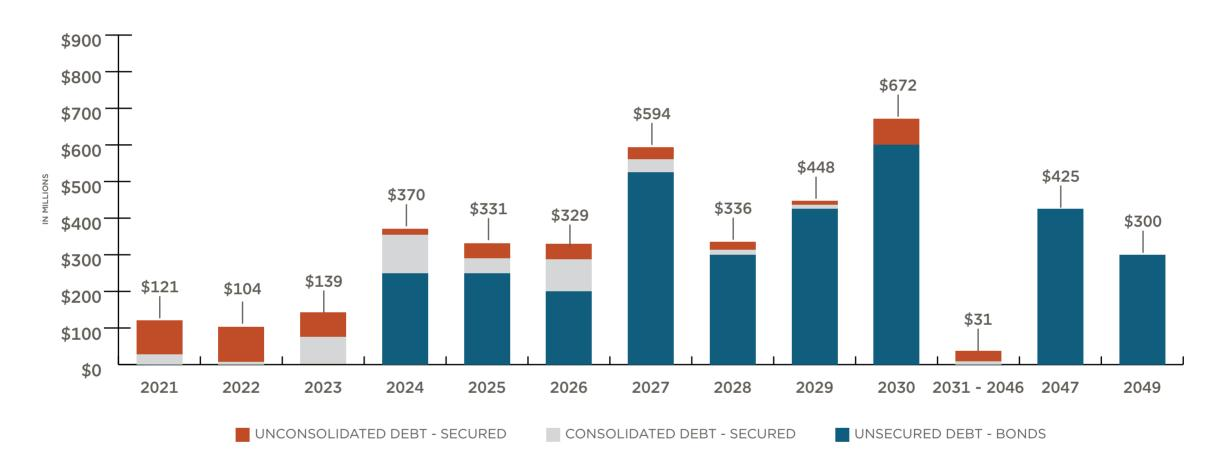




Secured vs. Unsecured



Debt Maturity Profile as of March 31, 2021



Wtd Avg Interest Rate: 3.8%

Wtd Avg Yrs to Maturity: 9+ Yrs

Total Pro Rata Debt: \$4.2B

Follow us

First Quarter 2021 Earnings Conference Call

Friday, May 7th, 2021

Time: 11:00 AM FT

Dial# 877-407-0789 or 201-689-8562

Webcast: investors.regencycenters.com

Forward-Looking Statements

Certain statements in this document regarding anticipated financial, business, legal or other outcomes including business and market conditions, outlook and other similar statements relating to Regency's future events, developments, or financial or operational performance or results, are "forward-looking" statements" made pursuant to the safe harbor provisions of the Private Securities Litigation Reform Act of 1995 and other federal securities laws. These forward-looking statements are identified by the use of words such as "may," "will," "should," "expect," "estimate," "believe," "intend," "forecast," "anticipate," "guidance," and other similar language. However, the absence of these or similar words or expressions does not mean a statement is not forward-looking. While we believe these forward-looking statements are reasonable when made, forward-looking statements are not guarantees of future performance or events and undue reliance should not be placed on these statements. Although we believe the expectations reflected in any forwardlooking statements are based on reasonable assumptions, we can give no assurance these expectations will be attained, and it is possible actual results may differ materially from those indicated by these forward-looking statements due to a variety of risks and uncertainties.

Our operations are subject to a number of risks and uncertainties including, but not limited to, those Risk factors described in our SEC filings. When considering an investment in our securities, you should carefully read and consider these risks, together with all other information in our Annual Reports on Form 10-K, Quarterly Reports on Form 10-Q and our other filings and submissions to the SEC. If any of the events described in the risk factors actually occur, our business, financial condition or operating results, as well as the market price of our securities, could be materially adversely affected. Forwardlooking statements are only as of the date they are made, and Regency undertakes no duty to update its forward-looking statements except as required by law. These risks and events include, without limitation:

Risks Related to the COVID-19 Pandemic

Pandemics or other health crises, such as the COVID-19 pandemic, may adversely affect our tenants' financial condition, the profitability of our properties, and our access to the capital markets and could have a material adverse effect on our business, results of operations, cash flows and financial condition.

Risk Factors Related to Operating Retail-Based Shopping Centers

Economic and market conditions may adversely affect the retail industry and consequently reduce our revenues and cash flow, and increase our operating expenses. Shifts in retail trends, sales, and delivery methods between brick and mortar stores, e-commerce, home delivery, and curbside pickup may adversely impact our revenues and cash flows. Changing economic and retail market conditions in geographic areas where our properties are concentrated may reduce our revenues and cash flow. Our success depends on the continued presence and success of our "anchor" tenants. A significant percentage of our revenues are derived from smaller "shop space" tenants and our net income may be adversely impacted if our smaller shop tenants are not successful. We may be unable to collect balances due from tenants in bankruptcy. Many of our costs and expenses associated with operating our properties may remain constant or increase, even if our lease income decreases. Compliance with the Americans with Disabilities Act and fire, safety and other regulations may have a negative effect on us.

Risk Factors Related to Real Estate Investments

Our real estate assets may decline in value and be subject to impairment losses which may reduce our net income. We face risks associated with development, redevelopment and expansion of properties. We face risks associated with the development of mixed-use commercial properties. We face risks associated with the acquisition of properties. We may be unable to sell properties when desired because of market conditions. Changes in tax laws could impact our acquisition or disposition of real estate.

Risk Factors Related to the Environment Affecting Our Properties

Climate change may adversely impact our properties directly, and may lead to additional compliance obligations and costs as well as additional taxes and fees. Geographic concentration of our properties makes our business more vulnerable to natural disasters, severe weather conditions and climate change. Costs of environmental remediation may impact our financial performance and reduce our cash flow.

Risk Factors Related to Corporate Matters

An uninsured loss or a loss that exceeds the insurance coverage on our properties may subject us to loss of capital and revenue on those properties. Failure to attract and retain key personnel may adversely affect our business and operations. The unauthorized access, use, theft or destruction of tenant or employee personal, financial or other data or of Regency's proprietary or confidential information stored in our information systems or by third parties on our behalf could impact our reputation and brand and expose us to potential liability and loss of revenues.

Risk Factors Related to Our Partnerships and Joint Ventures

We do not have voting control over all of the properties owned in our co-investment partnerships and joint ventures, so we are unable to ensure that our objectives will be pursued. The termination of our partnerships may adversely affect our cash flow, operating results, and our ability to make distributions to stock and unit holders

Contact Information: Christy McElroy Senior Vice President, Capital Markets 904-598-7616 ChristyMcElroy@RegencyCenters.com

Risk Factors Related to Funding Strategies and Capital Structure

Our ability to sell properties and fund acquisitions and developments may be adversely impacted by higher market capitalization rates and lower NOI at our properties which may dilute earnings. We depend on external sources of capital, which may not be available in the future on favorable terms or at all. Our debt financing may adversely affect our business and financial condition. Covenants in our debt agreements may restrict our operating activities and adversely affect our financial condition. Increases in interest rates would cause our borrowing costs to rise and negatively impact our results of operations. Hedging activity may expose us to risks, including the risks that a counterparty will not perform and that the hedge will not yield the economic benefits we anticipate, which may adversely affect us. The interest rates on our Unsecured Credit facilities as well as on our variable rate mortgages and interest rate swaps might change based on changes to the method in which LIBOR or its replacement rate is determined.

Risk Factors Related to the Market Price for Our Securities

Changes in economic and market conditions may adversely affect the market price of our securities. There is no assurance that we will continue to pay dividends at historical rates

Risk Factors Relating to the Company's Qualification as a REIT

If the Parent Company fails to qualify as a REIT for federal income tax purposes, it would be subject to federal income tax at regular corporate rates. Dividends paid by REITs generally do not qualify for reduced tax rates.

Certain foreign stockholders may be subject to U.S. federal income tax on gain recognized on a disposition of our common stock if we do not qualify as a "domestically controlled" REIT. Legislative or other actions affecting REITs may have a negative effect on us. Complying with REIT requirements may limit our ability to hedge effectively and may cause us to incur tax liabilities.

Risks Related to the Company's Common Stock

Restrictions on the ownership of the Parent Company's capital stock to preserve its REIT status may delay or prevent a change in control. The issuance of the Parent Company's capital stock may delay or prevent a change in control. Ownership in the Parent Company may be diluted in the future.

We believe these non-GAAP measures provide useful information to our Board of Directors, management and investors regarding certain trends relating to our financial condition and results of operations. Our management uses these non-GAAP measures to compare our performance to that of prior periods for trend analyses, purposes of determining management incentive compensation and budgeting, forecasting and planning purposes.

We do not consider non-GAAP measures an alternative to financial measures determined in accordance with GAAP. The principal limitation of these non-GAAP financial measures is they may exclude significant expense and income items that are required by GAAP to be recognized in our consolidated financial statements. In addition, they reflect the exercise of management's judgment about which expense and income items are excluded or included in determining these non-GAAP financial measures. In order to compensate for these limitations, reconciliations of the non-GAAP financial measures we use to their most directly comparable GAAP measures are provided. Non-GAAP financial measures should not be relied upon in evaluating the financial condition, results of operations or future, prospects of the Company.

Nareit FFO is a commonly used measure of REIT performance, which the National Association of Real Estate Investment Trusts ("Nareit") defines as net income, computed in accordance with GAAP, excluding gains on sale and impairments of real estate, net of tax, plus depreciation and amortization, and after adjustments for unconsolidated partnerships and joint ventures. Regency computes Nareit FFO for all periods presented in accordance with Nareit's definition. Since Nareit FFO excludes depreciation and amortization and gains on sales and impairments of real estate, it provides a performance measure that, when compared year over year, reflects the impact on operations from trends in occupancy rates, rental rates, operating costs, acquisition and development activities, and financing costs. This provides a perspective of the Company's financial performance not immediately apparent from net income determined in accordance with GAAP. Thus, Nareit FFO is a supplemental non-GAAP financial measure of the Company's operating performance. which does not represent cash generated from operating activities in accordance with GAAP; and, therefore, should not be considered a substitute measure of cash flows from operations. The Company provides a reconciliation of Net Income Attributable to Common Stockholders to Nareit FFO.

Core Operating Earnings is an additional performance measure that excludes from Nareit FFO: (i) transaction related income or expenses (ii) gains or losses from the early extinguishment of debt; (iii) certain non-cash components of earnings derived from above and below market rent amortization straight-line rents, and amortization of mark-to- market of debt adjustments; and (iv) other amounts as they occur. The Company provides a reconciliation of Net Income to Nareit FFO to Core Operating Earnings.